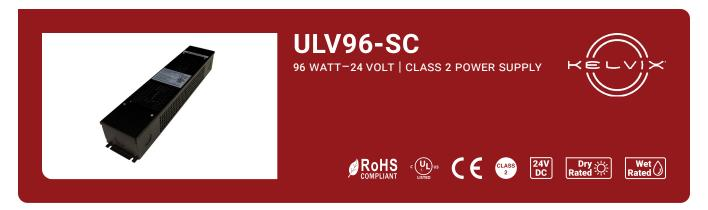
FIXTURE TYPE

PROJECT NAME

LOCATION



I Description

Illuminate indoor spaces with confidence using the ULV96-SC, a versatile 96W constant voltage LED power supply designed to adapt seamlessly to various dimming systems. Ensuring reliable operation with built-in protective measures, this power supply embraces a robust design for efficient performance. UL-listed as Class 2 and suitable for Dry and Damp locations, it offers a reliable and adaptable solution for your indoor lighting needs.

| Features

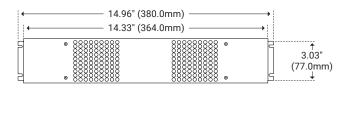
- Universal Dimming: ELV, MLV, Triac, DMX, or $0{-}10\mathrm{V}$
- Overload Protection/Auto Reset Short Circuit Protection
- Free Air Convection Cooling
- Suitable for Dry/Damp Location
- UL-listed Class 2


Series List

I Specifications

Series	ULV96-SC
Input Voltage	100-277V AC
Output Voltage	24V DC / Constant Voltage
Max Wattage	96W
Temp Range	-20°F(-29°C) – 158°F (70°C)
Dimensions	14.96" × 3.03" × 2.24"
Classification	Class 2

I Dimensions





Model Name	Rated Input Voltage	Rated Output Power	Rated Output Voltage	Output Current	Note
ULV96-SC	100-277V AC	96W	24V	0-4000mA	3 in 1 Dimming



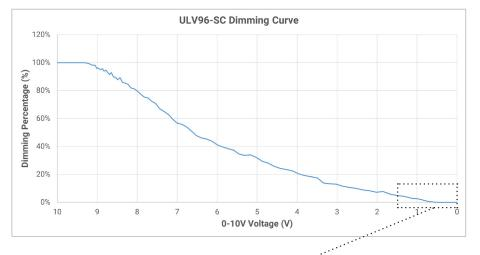
I Series Data

Model Certificates		ULV96-SC			
		FCC UL cU	L Class 2		
	DC Voltage	24V			
	Voltage Tolerance	±0.5V			
	Voltage Regulation	±0.5%			
Output	Rated Current	4A			
	Rated Power	96W			
	Load Regulation	±1%			
	Voltage Range	100-277VAC			
	Frequency Range	47-63	3Hz		
	Power Factor (Typ.) @ full load	0.99 @ 120VAC	0.95 @ 277VAC		
	THD (Typ.) @ full load	<20% @ 120VAC & 277VAC			
Input	Efficiency (Typ.) @ full load	83% @ 120VAC	86% @ 277VAC		
	AC Current (Max.)	1.3	-		
	Inrush Current (Typ)	20A, 50%, 1.6ms @ 120VAC	25A, 50% 1.2ms @277VAC		
	Leakage Current	<0.5mA			
	Short Circuit	Shut down o/p voltage, re-power on to recover after fault condition is removed			
Protection	Over Loading	≤120% constant current limiting, auto-recovery			
	Over Temperature	212°F±18°F shut down o/p voltage, automatically recover after cooling			
	Working Temperature	-40°~+140°F			
	Working Humidity	20 – 95% RH, non-condensing			
Environment	Storage Temperature Humidity	-40~+176°F, 10 - 95% RH			
	Temperature Coefficient	±0.054%/°F (0 - 122°F)			
	Vibration	10~500Hz, 5G 10min/1 cycle, period for 60min each along X, Y, Z a			
	Safety Standards	UL8750 + UL1310, class 2 CAN/CSA-C22.2 No. 250.13			
	Withstand Voltage	I/P-0/P: 1.88KVAC			
Safety & EMC	Isolation Resistance	I/P-O/P: 100MΩ / 500VDC / 77°F / 70% RH			
	EMC Emission	FCC 47 CFR Part 15, Subpart B			
Others	Net Weight	2.31lbs (1.05Kg)	With junction box: 3.84lbs (1.74Kg)		
	Size	9.06" × 2.76" × 1.69" (230mm × 70mm × 43mm)			
	1. All parameters if NOT specially mentioned are measred at 120VAC input, rated load and 77°F of ambient temperature.				
Notes	2. Tolerance: includes set up tolerance, line regulation and load regulation.				
. 10100	3. The power supply is considered as a component that will be operated in combination with final Equipment. Since EMC performance will be affected by the complete installation, the final equipment manufactures must be-qualify EMC Directive on the complete installation again.				



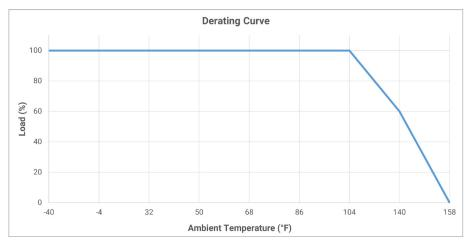
I Charts





Dimming Curve (Exploded) ULV96-SC Dimming Curve 6% 5% **Dimming Percentage (%)** 3% 5% 1% 0% 1.4 1.2 1 0.8 0.6 0.4 0.2 0-10V Voltage (V)

Derating Curve

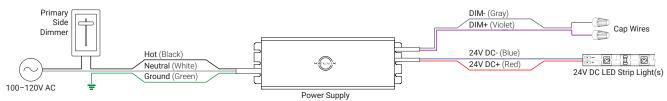


0

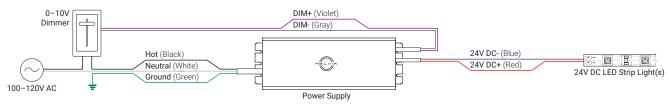


I Wiring Diagram

Primary Side Dimming (120V Only)



Secondary Side Dimming (0-10V)



Secondary Side Dimming (DMX)

