

I Description

Light up outdoor spaces with resilience using the HLV96-SC, a 96W constant voltage LED power supply designed to thrive in diverse environmental conditions. With wide dimming compatibility catering to various systems, this power supply provides a versatile solution for outdoor applications. Featuring protective measures and a design for consistent performance, the HLV96-SC sets the standard for durability and adaptability. UL-listed as Class 2 and suitable for Dry, Damp, and Wet locations, it delivers reliable illumination in various outdoor settings.

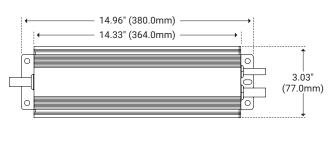
I Features

- Universal Dimming: ELV, MLV, Triac, DMX, or 0-10V down to ≤1%
- Overload Protection/Auto Reset Short Circuit Protection
- · Free Air Convection Cooling
- · Suitable for Dry, Damp, and Wet Location
- · UL-listed Class 2

I Specifications

Series	HLV96-SC	
Input Voltage	100-277V AC	
Output Voltage	24V DC / Constant Voltage	
Max Wattage	96W	
Temp Range	-20°F(-29°C) - 158°F (70°C)	
Dimensions	14.96" × 3.03" × 2.24"	
Classification	ssification Class 2	

I Dimensions





I Series List

Model Name	Rated Input Voltage	Rated Output Power	Rated Output Voltage	Output Current	Note
HLV96-SC	100-277V AC	96W	24V	0-4000mA	3 in 1 Dimming



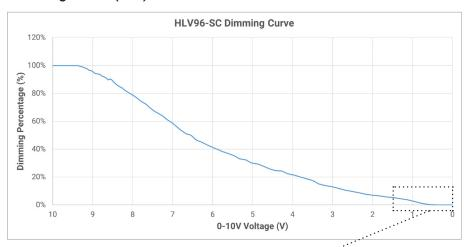
I Series Data

Model		HLV96-SC			
Certificates		FCC UL cUL Class 2			
	DC Voltage	24V			
	Voltage Tolerance	±0.5V			
	Voltage Regulation	±0.5%			
Output	Rated Current	4A			
	Rated Power	96W			
	Load Regulation	±1%			
	Voltage Range	100-277VAC			
	Frequency Range	47-63Hz			
	Power Factor (Typ.) @ full load	0.99 @ 120VAC	0.95 @ 277VAC		
	THD (Typ.) @ full load	<20% @ 120VAC & 277VAC			
Input	Efficiency (Typ.) @ full load	83% @ 120VAC	86% @ 277VAC		
	AC Current (Max.)	1.3A			
	Inrush Current (Typ)	20A, 50%, 1.6ms @ 120VAC	25A, 50% 1.2ms @277VAC		
	Leakage Current	<0.5	5mA		
	Short Circuit	Shut down o/p voltage, re-power on to recover after fault condition is removed			
Protection	Over Loading	≤120% constant current limiting, auto-recovery			
	Over Temperature	212°F±18°F shut down o/p voltage, automatically recover after cooling			
	Working Temperature	-40°∼+140°F			
	Working Humidity	20 - 95% RH, non-condensing			
Environment	Storage Temperature Humidity	-40~+176°F, 10 − 95% RH			
	Temperature Coefficient	±0.054%/°F (0 - 122°F)			
	Vibration	10~500Hz, 5G 10min/1 cycle, period for 60min each along X, Y, Z axe			
	Safety Standards	UL8750 + UL1310, class 2 CAN/CSA-C22.2 No. 250.13			
O-f-+ 0 EMO	Withstand Voltage	I/P-O/P: 1.88KVAC			
Safety & EMC	Isolation Resistance	I/P-O/P: 100MΩ / 500VDC / 77°F / 70% RH			
	EMC Emission	FCC 47 CFR Part 15, Subpart B			
Others	Net Weight	2.31lbs (1.05Kg)	With junction box: 3.84lbs (1.74Kg)		
	Size	9.06" × 2.76" × 1.69" (230mm × 70mm × 43mm)			
	1. All parameters if NOT specially mentioned are measured at 120VAC input, rated load and 77°F of ambient temperature.				
Notes	2. Tolerance: includes set up tolerance, line regulation and load regulation.				
INOIGS	3. The power supply is considered as a component that will be operated in combination with final Equipment. Since EMC performance will be affected by the complete installation, the final equipment manufactures must be-qualify EMC Directive on the complete installation again.				

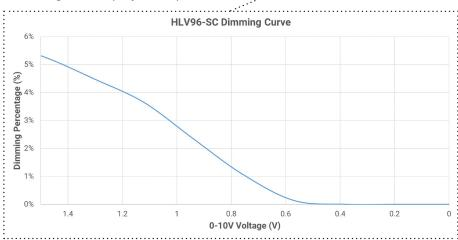


I Charts

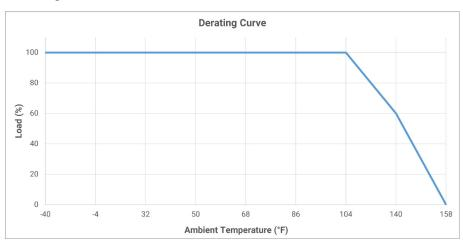
Dimming Curve (Full)



Dimming Curve (Exploded)



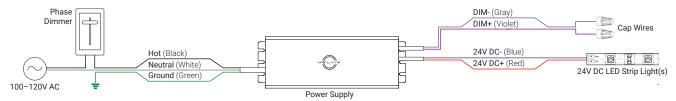
Derating Curve



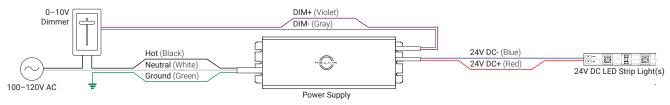


I Wiring Diagram

Primary Side Dimming (120V Only)



Secondary Side Dimming (0-10V)



Secondary Side Dimming (DMX)

