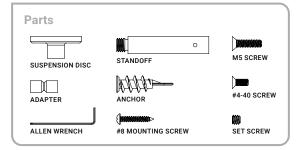


## **Universal Standoff**

Installation Instructions



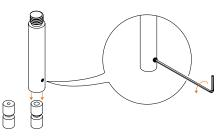
Mount suspension discs with #8 mounting screws onto mounting surface.

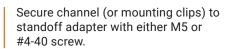


Determine fixture layout and mark hole location on mounting surface (recommended 3 mounts per 2 meters of channel).

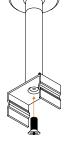


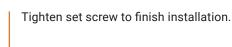
(Optional) Loosen set screw to remove and flip adapter for mounting with M5 screw.

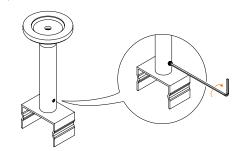


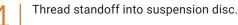














Loosen set screw to adjust the rotation of the channel (or mounting clip).

